LINOCUR[®] Size do2 63A 230VAC/440VAC

IEC FUSE SWITCH DISCONNECTORS

D0 FUSE COMBINATION UNITS



The DO Linocur[®] is a combination of switch disconnector fuse and Neozed[®] 63A fuse-link, equipped with significant safety characteristics and sophisticated switching and terminal technology.

The power dissipation of Neozed® fuse-links leads to internal heating in the Linocur® device. Special design measures have been implemented in the development of Linocur® in order to prevent the device from overheating and avoid the unwanted, premature operation of the fuse-link:

- generously sized, solid copper strip conductors
- highly sprung foot contact
- wide area of heat transfer through contact with the screw cap
- wide area of contact at the foot contact
- special contacts which share functions

Thanks to this design, Linocur[®] features one of the lowest power dissipation values on the market for D0 fuse-combination units devices.

FEATURES & BENEFITS

- Lowest Power Dissipation
- Remote fuse monitoring (optional)
- Highly user-friendly and safe changing of the fuse
- Bayonett design of the screw cap for quick changing of the fuse
- Easy installation (feeding from above and below)
- Double clamp connection for in/ output
- Modern design
- Modular system: 1 to 3+N poles, available with and without gauge piece

APPLICATIONS

- Low voltage power distribution for: - process industries
- commercial
- residential.

STANDARDS

- EN/IEC 60947-3
- DIN VDE 43880
- DIN VDE 0660 Part 107
- DIN VDE 0638
- DIN VDE 0636 Part 3
- IEC 60269-3



IEC Fuse Switch Disconnectors / DS-LFDID02LIN-19-0921_EN

EP.MERSEN.COM



TECHNICAL DATA OVERVIEW

Voltage	1 pole AC 230V marine application AC 250V 2-, 3-, 4- pole AC 400V marine application AC 440V per pole DC 65V
Utilisation category	gG, aM and gR only with restrictions
Ampere Range (A)	20 63 A
Breaking capacity	50 kA
Protection	IP 20
SCCR	AC 22B AC 400V 63A DC 22B DC 65V/pole AC 23B AC 400V 50A AC 23B AC 440V 35A
Mounting	DIN rail acc. EN 60715
Product Size	D02
Number of poles	1-, 2-, 3-polar 2-polar (1+N) 4-polar (3+N)
Operating temperature	-20°C up to 60°C
Pollution degree	3
Overvoltage category	IV
Rated frequency	50 60 Hz
Rated impulse withstand voltage U _{imp}	6 kV
Cable termination	Flexible wiring with conductor end sleeves - two wires of same cross-section: up to max. 16 mm ² - two different wires: * 25 mm ² and max. 6 mm ² * 35 mm ² and max. 4 mm ² - with paired conductor end sleeves: up to max. 16 mm ² Flexible, thin-wire wires without conductor end sleeves - two wires of same cross-section: up to max. 16 mm ² - two different wires: * 25 mm ² and max. 16 mm ² * 35 mm ² and max. 10 mm ² Short-circuit resistant wires - two wires of same cross-section: up to max. 6 mm ²
Connection	double cage 35mm ²
Tightening torque (recommended)	3,5Nm
Power dissipation	63A: phase=1.8W, neutral=1.4W

IEC Fuse Switch Disconnectors / DS-LFDID02LIN-19-0921_EN

EP.MERSEN.COM

© 2021 Mersen. All rights reserved. Mersen reserves the right to change, adapt, limit or discontinue its products. Therefore the data provided herein are for information only and are not contractually binding. To ensure that Mersen provides the best solution to your needs, please contact and provide Mersen with all relevant technical specifications and conditions.



2

PRODUCT RANGE



05861.063000



D0 Linocur[®] D02 230 to 400VAC, 65VDC per pole

Number of poles/ phases Catalog number Cross section Width Weight Package number 05861.063000 Z1012620 63 A 1 27 mm 35 mm² 3 0.21 kg -05862.063000 J1012606 63 A 2 54 mm 35 mm² 2 0.32 kg -05863.063000 B1012622 63 A 3 81 mm 35 mm² 1 0.64 kg The N conductor is leading on 05861.063100 H1012628 63 A 1+N 54 mm switch-on and lagging on switch-off 2 0.32 kg 35 mm² Not to be used for DC applications The N conductor is leading on 05863.063100 E1012602 63 A 3+N 108 mm switch-on and lagging on switch-off 35 mm² 1 0.64 kg Not to be used for DC applications

05863.063000



05864.063000

D0 Linocur[®] D02 220VDC

Catalog number	ltem number	Rated current In	Number of poles/ phases	Width	Design	Cross section	Package	Weight
05864.063000	L1012608	63 A	4	108 mm	The four poles must be connected in series, either two poles in the positive connection and two poles in the negative connection or all four poles in either the positive or negative connection.	35 mm²	1	0.63 kg



05863.050000

DO Linocur[®] DO2 230VAC to 400VAC, 65VDC per pole, with fuse-links and fixed gauge pieces

Catalog number	ltem number	Rated current In	Number of poles/ phases	Width	Cross section	Package	Weight
05861.020000	M1012609	20 A	1	27 mm	35 mm²	3	0.21 kg
05863.020000	E1041881	20 A	3	81 mm	35 mm ²	1	0.64 kg
05861.025000	A1012621	25 A	1	27 mm	35 mm ²	3	0.21 kg
05862.025000	B1012760	25 A	2	54 mm	35 mm ²	2	0.32 kg
05863.025000	G1012627	25 A	3	81 mm	35 mm²	1	0.64 kg
05861.035000	N1012610	35 A	1	27 mm	35 mm ²	3	0.21 kg
05862.035000	D1012624	35 A	2	54 mm	35 mm ²	2	0.32 kg
05863.035000	E1012625	35 A	3	81 mm	35 mm²	1	0.64 kg
05861.050000	C1012761	50 A	1	27 mm	35 mm ²	3	0.21 kg
05862.050000	D1012762	50 A	2	54 mm	35 mm ²	2	0.32 kg
05863.050000	P1012611	50 A	3	81 mm	35 mm²	1	0.64 kg

D0 Linocur[®] D02 250VAC to 440 VAC (suitable for marine application)

0									
- Charles	Catalog number	ltem number	Rated current In	Number of poles/ phases	Width	Design	Cross section	Package	Weight
0	05861.063040	H1012605	63 A	1	27 mm	-	35 mm²	3	0.14 kg
	05862.063040	S1012614	63 A	2	54 mm	Schnappbefestigung auf DIN-Schiene	35 mm²	2	0.32 kg
	05863.063040	J1012629	63 A	3	81 mm	-	35 mm²	1	0.64 kg
40	05863.063140	T1012615	63 A	3+N	108 mm	The N conductor is leading on switch-on and lagging on switch-off Not to be used for DC applications	35 mm²	1	0.25 kg

05863.063040

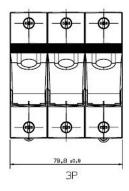
0

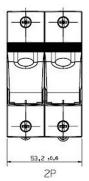
IEC Fuse Switch Disconnectors / DS-LFDID02LIN-19-0921_EN

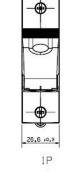
EP.MERSEN.COM

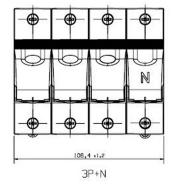


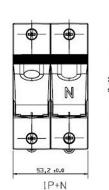
DIMENSIONS

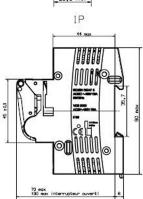












Dimensions in mm

ACCESSORIES



J

01713.700000

01715.700000

Screw caps

Catalog number	Item number	Features	Package	Weight			
D0 screw caps 400VAC synthetic							
01713.700000	W1016665	Reduction Spring, for the use of D01 fuse-links in the bayonet screw cap size D02	10	1 g			
01715.700000	K1015206	Replacement srew cap with sealing hole, without testing hole D02, 63A	10	12.5 g			

DO Screw cap wrench

Catalog number	ltem number	Features F		Weight
01716.000000	X222936	Screw cap wrench	1	30 g

01716.000000

IEC Fuse Switch Disconnectors / DS-LFDID02LIN-19-0921_EN





ACCESSORIES



01715.710000

Locking devices

Catalog number	Item number	Features	Rated current I _n	Design	Package	Weight
01714.830000	J214069A	Special key for locking caps	-	-	1	43 g
01715.710000	L1015207	Locking cap for D0 Linocur, with industrial locking wrench 63A	63 A	-	10	6 g

IEC Fuse Switch Disconnectors / DS-LFDID02LIN-19-0921_EN



ACCESSORIES



02901.000000



02903.165000



02963.000000



22963.003000



22963.363000

Wiring	bars /	Insulated	bus b	ars
--------	--------	-----------	-------	-----

Catalog number	Item number	Design	Package	Weight				
Wiring bars /	Wiring bars / Insulated Busbars							
02901.000000	E302891	end cap for single pole wiring bus bar	10	0.4 g				
02903.165000	G302893	end cap for triple pole wiring bus bars up to 16 mm ²	10	1.8 g				
02903.350000	R302902	end cap for triple pole wiring bus bars up to 35 mm ²	10	1.5 g				
02923.102159	Z302886	Eurovario wiring rail - fixed length and may not be cut length 159mm, cross section 10mm ² 35mm montage rail renpourcé symétrique	5	46.5 g				
02923.102243	B302888	Eurovario wiring rail - fixed length and may not be cut length 243mm, cross section 10mm ²	5	81.7 g				
02923.109156	D302890	special wiring bar to connect Linocur (27mm) with miniature circuit breakers (18mm) length 140mm, cross section 16mm ²	5	71.1 g				
02923.162159	A302887	Eurovario wiring rail - fixed length and may not be cut length 159mm, cross section 16mm ²	5	67.5 g				
02923.162243	C302889	Eurovario wiring rail - fixed length and may not be cut length 243mm, cross section 16mm ²	10	0.12 kg				
02963.000000	M215107	single pole, 16 mm², partition 27 mm (distance of poles), peg design, L-shaped	5	0.17 kg				
22963.003000	K302873	triple pole, 16 mm², partition 27 mm (distance of poles), peg design, L-shaped	5	0.66 kg				
22963.363000	L302874	triple pole, 35 mm², partition 27 mm (distance of poles), peg design, L-shaped	5	1.21 kg				



ACCESSORIES



Linocur® 05863.063000 + 05860.100000



02991.000000

Indication facilities

Catalog number	Item number	Design	Package	Weight
05860.100000	G1015203	Monitoring device for Linocur 2P, 3P, 3P+N Type 1 (switch position), cross section 1,5mm ² , operating voltage 400V +/-10%	1	0.44 kg
05860.200000	H1015204	Monitoring device for Linocur 2P, 3P, 3P+N Type 2 (fuse operation), cross section 1,5mm ² , operating voltage 400V +/-10%	1	0.44 kg
05860.300000	J1015205	Monitoring device for Linocur 2P, 3P, 3P+N Type 3 (switch position and fuse operation), cross section 1,5mm ² , operating voltage 400V +/-10%	1	0.44 kg

Terminal clamps

Catalog number	Item number	Design	Package	Weight
02993.100000	V1007924	Connecting terminal 35mm², insulated, long, (required if 35mm² rail 2296.363000 is used)	10	37.5 g



